



Introduction

About USAA: Founded in 1922, USAA stands as a premier provider of insurance, banking, and financial solutions to more than 13 million members of the United States military community, including active service members, veterans, and their families. Dedicated to enhancing the financial well-being of its members, USAA offers a blend of competitive products, outstanding customer service, and reliable advice with the goal of becoming the preferred choice for the military and their relatives.

Objectives

Analyze Linguistic Patterns in customer calls to find main themes.

Identify Frequent Words in high vs. low friction interactions.

Use N-grams (unigrams and bigrams) for deeper context.

Create Word Clouds for top 20 words in high and low friction calls.

Apply Topic Modeling to group interactions into clusters.

Determine Cluster Number with Silhouette and Elbow methods.

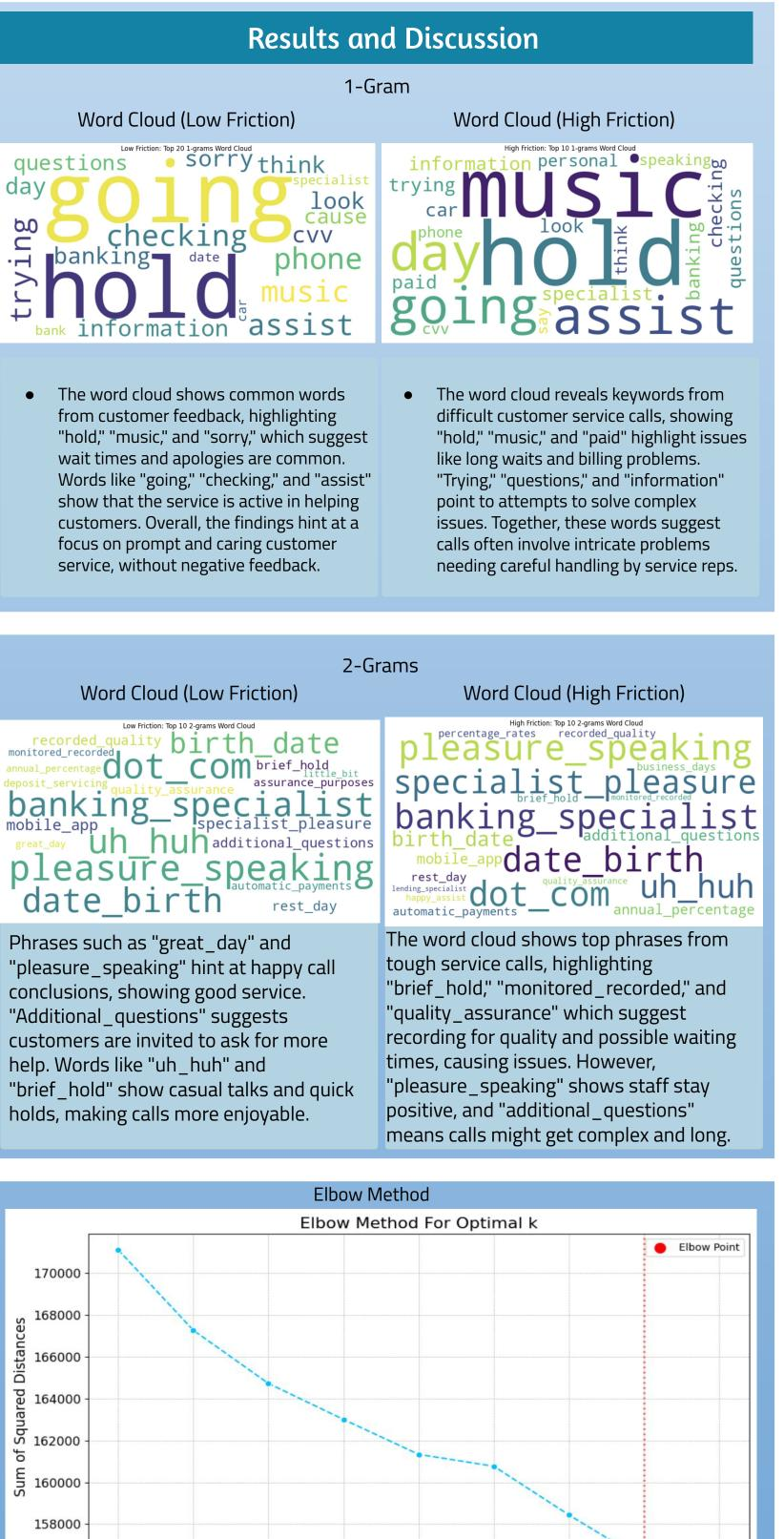
Data Source

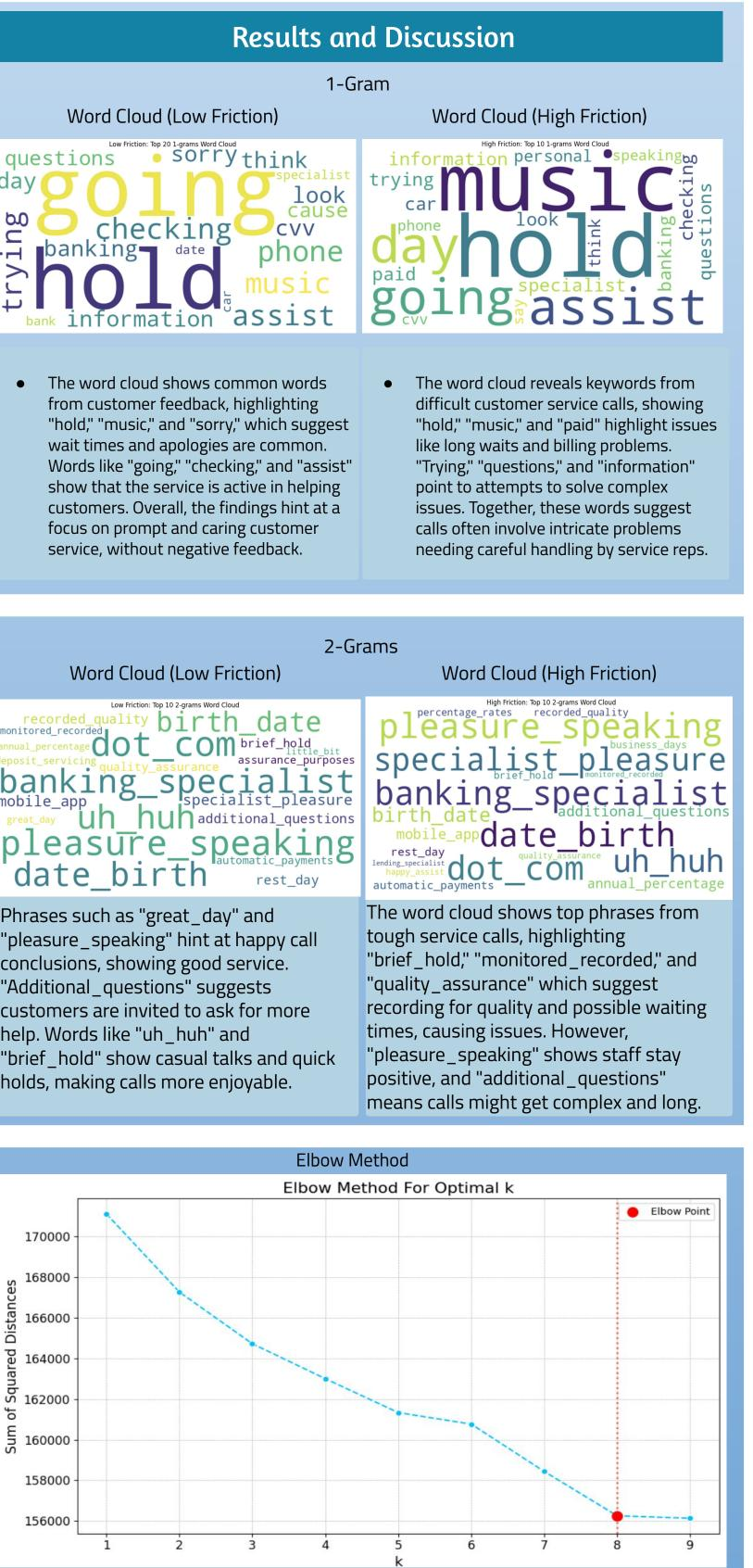
The data is sourced from call data and transcripts provided by USAA.

Methodology

Phase 1: To form a word cloud of the top 20 most frequently used words, we had to first clean the data by filtering out the variety of stop words. Then we used n-grams (both unigrams and bigrams) to be able to contextualize certain phrases and words that may be insightful when evaluating call performance. Two word clouds were propagated, one for high friction score (top 30%) and one for low friction score (bottom 70%).

Phase 3: In topic modeling, we initially divide the data into segments with high friction scores (top 30%) and low friction scores (bottom 70%). Subsequently, we employ Silhouette and Elbow methods to ascertain the optimal number of clusters (k). Following the visualization process, we eliminate stop words and implement additional tuning techniques to enhance the utility of the results.



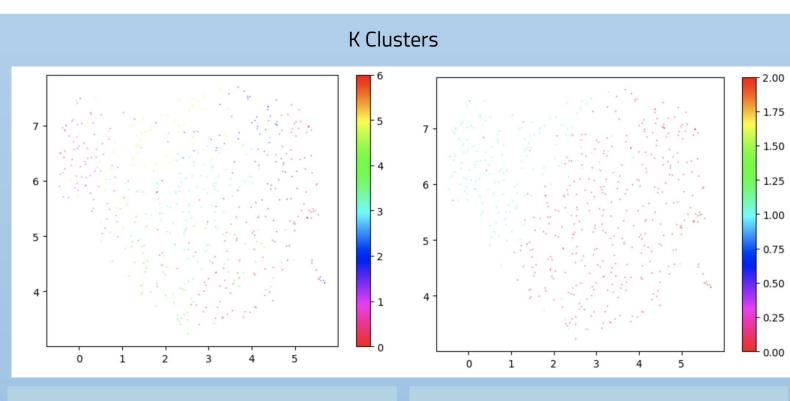


USAA x Data Mine Spring 2024 **Arizona State University and Purdue University**

Sreeram Kondapalli, Melissa Lin, Alex Elledge, Leslee Still, Nikki La, Dan Gibson, Chris Park, Jasmine Sharron, Giovanni Aratico, Saif Elsaady

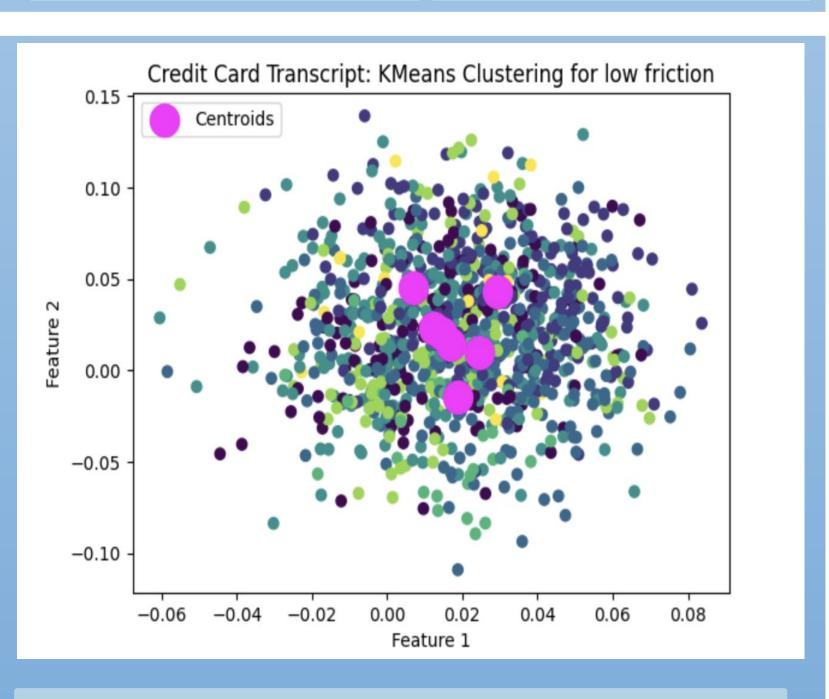
Results and Discussion (continued)

The elbow method graph illustrates the optimal number of clusters for k-means clustering. The 'elbow point' at 8 indicates that increasing the number of clusters beyond this does not significantly enhance the variance explained within the data. Therefore, 8 is the optimal cluster number, striking a balance between precision and simplicity of the model



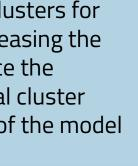
This plot shows the analysis of 7 clusters.

This plot shows the analysis of 3 clusters.



This scatter plot represents KMeans clustering of low friction customer service calls based on a sample size of USAA's call center data. Each dot corresponds to a call, plotted by two key features derived from the conversation content. The color-coded clusters signify groupings of calls with similar characteristics, and the large 'Centroid' markers indicate the central point of each cluster. This visualization aids in identifying patterns within the calls, informing strategies for reducing the friction score





	Cluster 0	Cluster 1	Cluster 2	Cluster 3	Cluster 4	Cluster 5	Cluster 6	Cluster 7
0	account	alright	ma	bye	уа	laughter	thank	card
1	today	thank	am	thank	yup	sorry	help	number
2	usaa	today	thank	welcome	thank	good	appreciate	debit
3	gonna	help	today	thanks	laughter	thank	calling	phone
4	thank	good	alright	alright	alright	alright	sir	account
5	uhm	sir	help	day	account	money	today	credit
6	sir	appreciate	assist	care	good	gonna	good	pin
7	good	account	appreciate	great	hear	help	great	routing
8	please	perfect	account	sir	absolutely	account	perfect	usaa
9	check	gonna	day	usaa	problem	time	usaa	send
10	help	assist	good	calling	today	great	nope	uhm
11	correct	thanks	sorry	good	hold	work	awesome	gonna
12	sorry	uhm	usaa	rest	check	long	fine	code
13	huh	great	great	wonderful	gonna	phone	day	alright
14	transfer	hold	correct	am	card	today	assist	checking

Conclusion

In our project to enhance call center performance, we meticulously analyzed transcripts from customer service interactions, focusing on those with low friction scores. Our goal was to discern the language that correlates with smooth and positive call experiences.

We utilized clustering algorithms to segment the calls based on linguistic patterns, forming distinct clusters that represent various interaction types. Within each cluster, we extracted the most common words, the language elements that signal effective communication.

By synthesizing these findings, we compiled a list of the top 20 words from all clusters combined. These words reflect affirmations, respectful acknowledgments, and efficient conversation markers which are pivotal in crafting satisfactory customer interactions.

Implementing these keywords into the call center script aims to reduce friction scores by encouraging a service language that resonates with customer satisfaction. This targeted approach is poised to not only lower friction scores but also elevate overall customer service quality.

Acknowledgements

We extend our heartfelt gratitude to our mentors (Russell, Alex, Matthew, and Professor Samara), our teaching assistant (Dhruv), and the entire team at Data Mine for their invaluable support and guidance in orchestrating this project and assisting us throughout the semester.